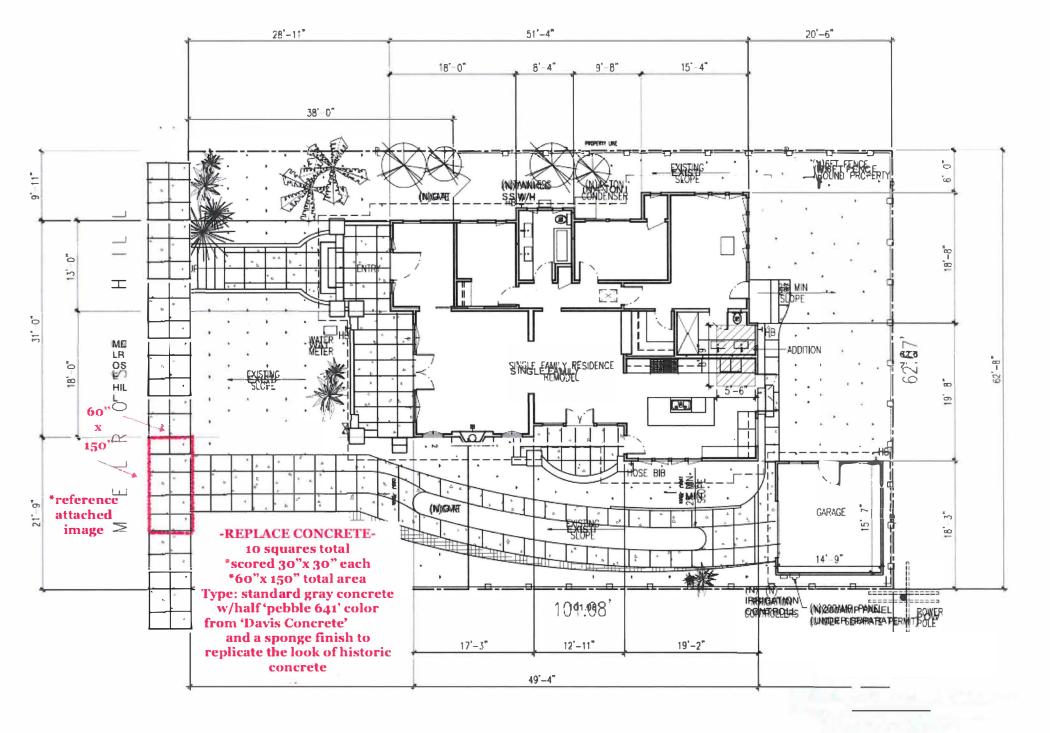

Sidewalk Examples (1 of 2)





Sidewalk Examples (2 of 2)

FRONT WALKWAY & STAIRS



HOUSE LOCATION

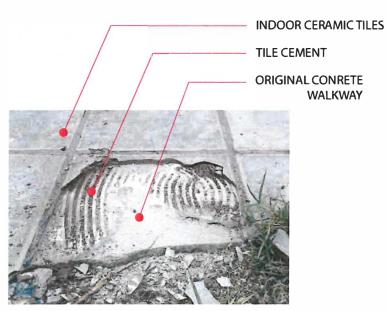


PROJECT SITE

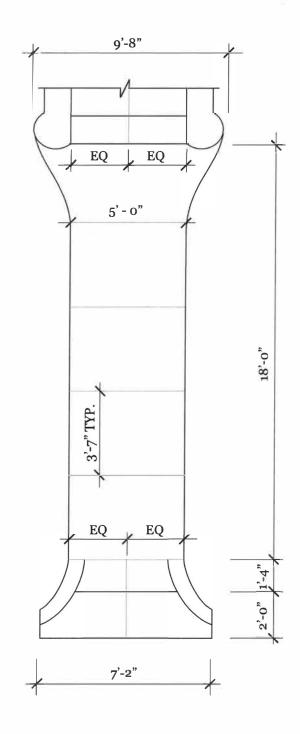








CURRENT CONDITION



- *Adjacent line drawing depicts the measurements and shape of the current walkway
- *Proposed replacement walkway will replicate the location and dimensions of the existing walkway
- *Currently the walkway is covered in interior floor tiles and one layer of concrete which sits on top of the original, non-salvageable concrete walkway
- *Proposed walkway will be poured concrete with simple rectangular scoring per the original
- *Curved concrete pieces next to the stairs nearest the sidewalk are to remain
- *Two stairs nearest the front entry will be repoured to repair damage from settling
- *Two stairs near entrance and two stairs near sidewalk will have scoring down the center
- *Walkway will have 4 horizontal score lines placed equally apart (approximately 3'-7")

PROPOSED CHANGES